Form 20755 (159) Printed in U. S. A.



PARTS



SINGER"

MACHINE No. 43-7

THE SINGER MANUFACTURING COMPANY

INSTRUCTIONS FOR OILING

To insure easy running and prevent unnecessary wear of the parts which are in movable contact, the machine requires oiling and when in continous use, "TYPE B" or "TYPE D" OIL, sold by Singer Sewing Machine Company, should be applied daily to all oil holes and points of contact marked "OIL", as instructed in Form 19904.

"TYPE D" OIL should be used when an oil is desired which will produce a minimum of stain on fabrics, even after a long period of storage.

Copyright © 1959 by The Singer Manufacturing Company

INDEX

	, age
Accessories	12
Bobbin Winder	12
Knee Lifter Parts	
Machine No. 43-7	
Numerical List of Parts	15

INSTRUCTIONS FOR ORDERING

In ordering from this list, use ONLY the part NUMBER in the FIRST column.

The number stamped on a Sewing Machine Part is

in every case the number of the single part only.

Every combination of parts sent out as such has its specific number, which, although not stamped on the parts, must be used when ordering the combination.

Each number always indicates the SAME PART in whatever list it appears, or for whatever machine.

The letters after some of the numbers indicate the style of finish only, as follows:

A-Hardened, Polished, Nickel Plated and Buffed

B-Polished, Nickel Plated and Buffed

C—Hardened Only

D-Polished Only

E-Soft, Not Polished

F-Hardened and Polished

G—Bright Rumbled and Nickel Plated

H-Blued

J-Nickel Plated Only

K-Hardened and Nickel Plated

L—Brass Plated

M-Oxidized

R—Phosphate Coating Formed on Surface of Iron or

S—Cadmium Plated

T—Copper Plated

U—Zinc Plated

V—Silver Plated

W-Polished and Nickel Plated

X—Black Oxide for Iron and Steel

Y-Black Nickel Plated Only

Z—Chromium Plated

A.A—Buffed and Chromium Plated

A.B—Hardened, Polished, Buffed and Chromium Plated

A.E—Hardened, Bright Rumbled and Nickel Plated

A.F—Hardened, Bright Rumbled, Nickel Plated, Bright Rumbled and Chromium Plated

A.G-Alumilite (Plain)

A.H—Alumilite (Dyed) Color Must be Stated

A.J—Polished, Nickel Plated and Chromium Plated

A.K—Hardened, Polished, Nickel Plated and Chromium **Plated**

A.L—Heat Treated for Toughness

A.L.D—Heat Treated for Toughness and Polished

A.L.X—Heat Treated for Toughness and Black Oxide

INSTRUCTIONS FOR ORDERING

- A.S—Black Moulded Phenolic
- A.T-Beige Moulded Phenolic
- A.U—Brown Moulded Phenolic
- A.W—Hardened then Flame Coated with Tungsten Carbide
 - **B.A**—Chrome Nickel Satin Finish
 - B.B—Hardened and Chrome Nickel, Satin Finished
 - C.R—Hardened and Phosphate Coating Formed on Surface of Steel
 - F.J-Hardened, Polished and Nickel Plated
 - T.A—Hardened, Polished, Copper and Nickel Plated and Buffed
 - T.B—Copper and Nickel Plated and Polished
 - T.J-Copper and Nickel Plated Only
 - T.K—Hardened, Copper and Nickel Plated
 - T.L—Copper and Brass Plated
- T.M—Copper Plated and Oxidized
- X.C—Hardened and Black Oxide for Iron and Steel
- Z.A—Hardened, Polished Nickel Plated, Buffed and Chromium Plated
- Z.B—Polished, Nickel Plated, Buffed and Chromium Plated
- Z.C—Hardened and Chromium Plated
- Z.D—Polished and Chromium Plated
- Z.G—Bright Rumbled, Nickel Plated, Bright Rumbled and Chromium Plated
- Z.J—Nickel and Chromium Plated
- Z.T—Copper and Chromium Plated

These letters MUST BE USED when they appear in the list; and AFTER the number as in the list.

In this series:

1 to 1500, 50001 to 51500 and 140001 to 142,000 are screw numbers

1501 to 1800 and 51500 to 51800 are nut numbers 1801 to 2000 and 51801 to 52000 are roller numbers 2001 to 50000 and 52001 to 140000 and 142001 to 190000 are Sewing Machine Parts, 190001 and up-

ward are numbers of Electrical Parts.

The figures in the second column refer only to the plates, illustrating the parts, and are NOT TO BE USED in ordering.

Parts marked with an asterisk (*) are furnished only when repairs are made at the factory.

LIST OF PARTS COMPLETE FOR



MACHINE No. 43-7

FOR STITCHING CURVED VISORS, SWEAT BANDS AND CAP BANDS INTO THE BODY OF CAPS IN ONE OPERATION. UPPER FEED. STITCH LENGTH I/4 INCH. SPEED: 1000 DEPENDING ON MATERIALS USED AND OPERATIONS PERFORMED.

No.	Plate	Name
* 13068		Arm with 159E, 180J, 4448, 4449, 4891, 4892, two 620AL and four 129E
2002	21044	Arm Dowel Pin (2)
4448	21044	Arm Oil Tube for intermediate bearing
123E	21044	Arm Screw (3)
6178	21045	Arm Shaft
4449	21045	Arm Shaft Bushing (front)
3005	21045	Arm Shaft Bushing (back)
140732AL	21045	Arm Shaft Bushing (back) Set Screw
144D	21045	Arm Shaft Screw
13114	21044	Arm Side Cover
51224W	21044	Arm Side Cover Thumb Screw
5811	21044	Arm Spool Pin and Thread Eyelet
8879	21044	Arm Spool Pin Washer (cloth) (2)
120871	21046	Cap Band Sweat Guide (adjustable) with 120872 and two each 1443W and 127784
120872	21046	Cap Band Sweat Guide Adjusting Block
1443W	21046	Cap Band Sweat Guide Adjusting Block Screw (2)
127784	21046	Cap Band Sweat Guide Adjusting Block Screw Washer (2)

No.	Plate	Name
190Ј	21046	Cap Band Sweat Guide Screw (2)
7071	21046	Cap Band Sweat Guide Screw Washer (2)
120864	21047	Cap Guide
120865	21047	Cap Guide Arm
741 F	21047	Cap Guide Arm Hinge Screw
36006	21047	Cap Guide Arm Hinge Screw Friction
		Washer
120866	21047	Cap Guide Body
120867	21047	Cap Guide Bracket
203J	21047	Cap Guide Bracket Screw (2)
1263J	21047	Cap Guide Regulating Thumb Screw
228J	21047	Cap Guide Screw (2)
120868	21047	Cap Guide Throw-out Lever
120869	21047	Link
00.7	21047	Cap Guide Throw-out Lever Connecting
99J	21047	Link Hinge Screw (2)
61 F	21047	Cap Guide Throw-out Lever Hinge Screw
36006	21047	Cap Guide Throw-out Lever Hinge Screw
30000	21011	Friction Washer
1655J	21047	Cap Guide Throw-out Lever Hinge Screw
10000		Nut
120870	21047	Cap Guide (throw-out, adjustable) complete,
		Nos. 61F, 741F, 1263J, 1655J, 120864,
		120865, 120866, 120867, 120868, 120869
		and two each 99J, 228J and 36006
13002	21045	Crank Connecting Rod with 125044 and two 145E
145E	21045	Crank Connecting Rod Cap Screw (2)
566C	21045	Crank Connecting Rod Hinge Screw
1513J	21045	Crank Connecting Rod Hinge Screw Nut
125044	21045	Crank Connecting Rod Oil Pad (felt)
* 13069		Cylinder, 3-1/4 in. diam
13104	21048	Face Plate
13105		Face Plate 13104 with 2105
13106	21048	Face Plate complete, Nos. 448AL, 2107,
		2127, 5797, 5989, 5991, 13105 and two 233J.
175J	21048	Face Plate Screw (3)
2107	21048	Face Plate Thread Guard
233J	21048	Face Plate Thread Guard Screw
13073	21049	Feed Bar
6306	21049	Feed Bar Connecting Link Feed Bar Connecting Link Hinge Screw (2).
89 F 2361	21049 21049	Feed Bar Hinge Bracket
2362	21049	Feed Bar Hinge Bracket Rivet (2)
810D	2'049	Feed Bar Hinge Cap Screw
24630	21045	Feed Cam with two 435AL
435AL	21045	Feed Cam Set Screw (2)
13074	21050	Feed Forked Connection with 453AL
3093	21050	Feed Forked Connection Pin
453AL		Feed Forked Connection Set Screw
4904	21050	Feed Lever
* 6305		Feed Lever Bracket
180J	21050	Feed Lever Bracket Screw (lower)

No.	Plate	Name
159E	21050	Feed Lever Bracket Screw (upper)
6307	21050	Feed Lever Hinge Pin
620AL	21050	Feed Lever Hinge Pin Set Screw (2)
13107	21051	Feed Point
217J	21051	Feed Point Screw
56904	21050	Feed Regulator
4905		Feed Regulator 56904 with 4907 and two
13075		237AL
2049	21050	Feed Regulator Pin
13076	21050	Feed Regulator Slide Block
1014W	21050	Feed Regulator Thumb Screw
666F	21050	Feed Regulator Thumb Screw Lock Screw
4959	21050	Feed Regulator Thumb Screw Lock Stud
		(brass)
4907	21050	Feed Regulator Thumb Screw Stop Bracket.
237AL	21050	Feed Regulator Thumb Screw Stop Bracket
		Screw (2)
4908	21050	Feed Shaft
* 13092		Feed Shaft 4908 with 2049, 13074 and 13075.
4892	21050	Feed Shaft Bracket (back)
129E	21050	Feed Shaft Bracket (back) Screw (2)
4891	21050	Feed Shaft Bracket (front)
129E	21050	Feed Shaft Bracket (front) Screw (2)
3126	21049	Guide Bar
56752		Guide Bar 3126 with 2361 and two 2362
56868		Guide Bar 56752 with 4723 and three 404J
13078		Guide Bar complete, Nos. 810D, 810E,
		4897, 13073 and 56868
4854	21052	Guide Bar Driving Crank with 1862 and 3131
1862	21052	Guide Bar Driving Crank Roller
3131	21052	Guide Bar Driving Crank Roller Cap
3094	21045	Guide Bar Driving Crank Wedge
5750		Guide Bar Driving Crank Wedge 3094 with 690E
690E	21045	Guide Bar Driving Crank Wedge Screw
4723	21049	Guide Bar Lifting Bracket
404J	21049	Guide Bar Lifting Bracket Screw (3)
2058	21053	Lifting Presser Bar
3133	21053	Lifting Presser Bar Bracket with 641E and 1823
641E	21053	Lifting Presser Bar Bracket Clamping Screw
1823	21053	Lifting Presser Bar Bracket Roller Stud
4909	21053	Lifting Presser Bar Lifter
598C	21053	Lifting Presser Bar Lifter Screw
683D	21053	Lifting Presser Bar Lifter Stop Screw
4897	21049	Lifting Presser Bar Lifting Bell Crank
810E	21049	Lifting Presser Bar Lifting Bell Crank
		Hinge Cap Screw
4725	21053	Lifting Presser Bar Lifting Bracket
4726	21053	Lifting Presser Bar Lifting Bracket Guide
		Pin

No.	Plate	Name
6466	21053	Lifting Presser Bar Spring
2070	21053	Lifting Presser Bar Spring Washer
13108	21051	Lifting Presser Foot
193J	21051	Lifting Presser Foot Screw
13120	21054	Machine Pulley, "V" belt groove (outside
	2.051	diam. of belt groove 7.2 in.) with two
448AL	21054	448AL Machine Pulley Set Screw (2)
5465	21052	Needle Ban
4898	21052	Needle Bar
56764		Needle Bar Connecting Link 4898 with
390E	21052	15472 Needle Bar Connecting Link Adjusting
15472	21052	Screw Needle Bar Connecting Stud with 155C
155C	21052	Needle Bar Connecting Stud With 155C
13115	21052	Needle Clamp Body
24102	21052	Needle Clamp Thread Guide
651F	21052	Needle Clamp Thread Guide Screw
13113	21052	Needle Clamp complete, Nos. 651F, 13115,
		24102 and 51323F
51323F	21052	Needle Clamp Screw
13116	21051	Needle Plate
13117	21051	Needle Plate Body
742F	21051	Needle Plate Body Screw (2)
401 F	21051	Needle Plate Screw
13118	21051	Needle Plate complete, Nos. 401F, 13116 and 13117
6436	21044	Oil Cup with Ill I E and three 6437
1111E	21044	Oil Cup Screw Stud
6437	21044	Oil Cup Thread Eyelet (3)
13009	21045	Oscillating Rock Shaft with 11165
13062		Oscillating Rock Shaft 13009 with 65131
65130	21045	Oscillating Rock Shaft Hinge Pin
65131		Oscillating Rock Shaft Hinge Pin 65130 with 1513J
1513J	21045	Oscillating Rock Shaft Hinge Pin Nut
11165	21045	Oscillating Rock Shaft Oil Pad
13063	21055	Oscillating Shaft
5999	21055	Oscillating Shaft Crank
6000	21055	Oscillating Shaft Crank complete, Nos. 453AL, 1513J, 1885 and 5999
2049		Oscillating Shaft Crank Pin
1885	21055	Oscillating Shaft Crank Roller with 190E, 1054C and 5968
190E	21055	Oscillating Shaft Crank Roller Cap Screw
5968	21055	Oscillating Shaft Crank Roller Cap Screw Washer
1054C	21055	Oscillating Shaft Crank Roller Screw Stud
1513J	21055	Oscillating Shaft Crank Roller Screw Stud Nut
453AL	21055	Oscillating Shaft Crank Set Screw
262J	21053	Pressure Regulating Thumb Screw
1632C	21053	Pressure Regulating Thumb Screw Lock Nut
14535	21056	Shuttle Bobbin

		1 111	and the state of t
	No.	Plate	Name
	13258	21056	Shuttle Cylinder
	13259		Shuttle Cylinder 13258 with 773F and 13264
	1-3266 - 131/6	21056	Shuttle Cylinder Hinge Pin
23315	13267	21056	Shuttle Cylinder Latch
	12002	21056	Shuttle Cylinder Latch Pin
	122419	21056	Shuttle Cylinder Latch Spring
	13268	21056	Shuttle Frame
	13269		Shuttle Frame 13268 with 12002, 13267 and 122419
	773F	21056	Shuttle Tension Regulating Screw
	13264	21056	Shuttle Tension Spring
	13270	21056	Shuttle (cylinder) 2-1/2 in. diam., complete, Nos. 13259, 1-3266, 13269 and 14535, 2006.
	13023	21055	Shuttle Driver and Feed Lifting Eccentric
	2022	21055	Shuttle Driver and Feed Lifting Eccentric Pin
	13085	21057	Shuttle Race
	13086		Shuttle Race 13085 with 1161E, 13089 and
			13090
	13087	21057	Shuttle Race Cap
	13088	21057	Shuttle Race Cap complete, Nos. 13015,
			13087 and two 240J
	13015	21057	Shuttle Race Cap Latch
	240J	21057	Shuttle Race Cap Latch Screw (2)
	102J	21057	Shuttle Race Cap Screw (2)
	13089	21057	Shuttle Race Thread Guard
	1161E	21057	Shuttle Race Thread Guard Screw
	13090	21057	Shuttle Race Thread Guard Steady Pin
	127E	21057	Shuttle Race Screw (2)
	1560C	21048 21048	Tension Regulating Thumb Nut Tension Screw Stud
	817C 8183	21046	Tension Screw Stud 817C with 1560C
	448AL	21048	Tension Screw Stud Set Screw
	2103	21048	Tension Spring
	2105	21048	Tension Thread Guard
	5983	21048	Tension Washer (felt) (2)
	5984	21048	Tension Washer (steel) (2)
	5795	21048	Tension Wheel
	5797	21048	Tension complete (wheel) Nos. 2103, 5795,
			8183 and two each 5983 and 5984
	12296	21044	Thread Eyelet (side of arm)
	2455	21048	Thread Retaining Disc (2)
	1562J	21048	Thread Retaining Regulating Thumb Nut
	418E	21048	Thread Retaining Screw Stud
	10141	21048	Thread Retaining Spring
	5989	21048	1562J, 10141 and two 2455
	5793	21045	Thread Take-up Cam with 446AL
	3012	21045	Thread Take-up Cam Pin
	446AL	21052	Thread Take-up Cam Set Screw Thread Take-up Lever with 1819
	5758	21052	Thread Take-up Lever 5758 with 1088C
	8159 1088C	21052	Thread Take-up Lever Hinge Screw
	1819	21052	Thread Take-up Lever Roller and Stud
	1017	21032	Intoda Tako ap motor komer man tita

No.	Plate	Name
5991	21048	Thread Take-up Spring
2127	21048	Thread Take-up Spring Regulator Plate
233J	21048	Thread Take-up Spring Regulator Plate Adjusting Screw
120873	21046	Visor Guide
335J	21046	Visor Guide Screw (2)
6053		Drip Pan

ACCESSORIES

No.	Plate	Name
51072E	21058	Machine Bolt with 51581E (4)
51581E	21058	Machine Bolt Nut (4)
6055	21058	Machine Bolt Nut Washer (4)
120342	21058	Oiler (copper plated) with 120343
120343	21058	Oiler Spout, 3-1/2 in. long
26026	21058	Screw Driver (machine)
26485	21058	Screw Driver (shuttle tension)
4347	21058	Wrench for 1513, 1517 and 1518
4822	21058	Wrench for 1528, 1547 and 1549
8908	21058	Wrench for 1520

BOBBIN WINDER

No.	Plate	Name
13031	21059	Bracket
145D	21059	Bracket Screw (2)
12169	21059	Frame
13035		Frame complete, Nos. 333J, 5761, 5960, 5961, 5963 and 12169
32D	21059	Frame Hinge Screw
5960	21059	Friction Wheel (leather)
5961	21059	Friction Wheel Washer
33 3 J	21059	Friction Wheel Washer Screw
5761	21059	Spirdle
5963	21059	Spindle Flange
12170	21059	Spring
180F	21059	Spring Screw
13032	21059	Bobbin Winder complete, Nos. 32D, 180F, 12170, 13031 and 13035

KNEE LIFTER PARTS

No.	Plate	Name
16641	21060	Lifting Lever with 448AL
1064X	21060	Lifting Lever Hinge Screw
4896	21060	Lifting Lever Hook
448AL	21060	Lifting Lever Hook Set Screw
16659	21060	Lifting Lever Spring
6343	21060	Pitman
2763	21061	Rock Shaft
6334	21061	Rock Shaft Hanger with two wood screws
		1 in. No. 10 (2)
16646	21061	Rock Shaft Knee Arm with 1509E
16647		Rock Shaft Knee Arm complete, Nos. 2766,
		2767 and 16646
2766	21061	Rock Shaft Knee Arm Hub with 356C
1509E	21061	Rock Shaft Knee Arm Hub Lock Nut
356C	21061	Rock Shaft Knee Arm Hub Set Screw
2767	21061	Rock Shaft Knee Plate with 356C
356C	21061	Rock Shaft Knee Plate Set Screw
6337	21061	Rock Shaft Lifting Bracket with two 356C
6338	21061	Rock Shaft Lifting Bracket Hook
356C	21061	Rock Shaft Lifting Bracket Hook Set Screw.
356C	21061	Rock Shaft Lifting Bracket Set Screw
2770	21061	Rock Shaft Stop Dog with 140219C
140219C	21061	Rock Shaft Stop Dog Set Screw
6339	21061	Rock Shaft complete, Nos. 2763, 2770, 6337,
		6338, 16647 and two 6334
16645		Knee Lifter complete, Nos. 1064X, 4725,
		4726, 4896, 6339, 6343, 16641 and 16659

SINGER Needles should be used in SINGER Machines These Needles and their Containers are marked with the Company's Trademark "SIMANCO"

Needles in Containers marked
"FOR SINGER MACHINES"
are NOT SINGER made needles

SINGER Needles should be used in SINGER Machines These Needles and their Containers are marked with the Company's Trademark "SIMANCO"

Needles in Containers marked
"FOR SINGER MACHINES"
are NOT SINGER made needles 2

NUMERICAL LIST OF PARTS

No.	Plate	Name
32D	21059	Bobbin Winder Frame Hinge Screw for
61 F	21047	13032 Cap Guide Throw-out Lever Hinge Screw for 120870
89 F	21049	Feed Bar Connecting Link Hinge Screw
99J	21047	Cap Guide Throw-out Lever Connecting Link Hinge Screw for 120870
102J	21057	Shuttle Race Cap Screw
123E	21044	Arm Screw
127E	21057	Shuttle Race Screw
129E	21050	Feed Shaft Bracket (back) Screw for 13068
129E	21050	Feed Shaft Bracket (front) Screw for 13068
144D	21045	Arm Shaft Screw
145D	21059	Bobbin Winder Bracket Screw
145E	21045	Crank Connecting Rod Cap Screw for 13002
155C	21052	Needle Bar Connecting Stud Screw for 15472
159E	21050	Feed Lever Bracket Screw (upper) for 13068
175J	21048	Face Plate Screw
180F	21059	Bobbin Winder Spring Screw for 13032
180Ј	21050	Feed Lever Bracket Screw (lower) for 13068
190E	21055	Oscillating Shaft Crank Roller Cap Screw for 1885
190J	21046	Cap Band Sweat Guide Screw
193J	21051	Lifting Presser Foot Screw
203J	21047	Cap Guide Bracket Screw
217J	21051	Feed Point Screw
228J	21047	Cap Guide Screw for 120870
233J	21048	Face Plate Thread Guard Screw for 13106.
233J	21048	Thread Take-up Spring Regulator Plate Adjusting Screw for 13106
237AL	21050	Feed Regulator Thumb Screw Stop Bracket Screw for 4905
240J	21057	Shuttle Race Cap Latch Screw for 13088
262J	21053	Pressure Regulating Thumb Screw
233J	21059	Bobbin Winder Friction Wheel Washer Screw for 13035
335J	21046	Visor Guide Screw
356C	21061	Knee Lifter Rock Shaft Knee Arm Hub Set Screw for 2766
356C	21061	Knee Lifter Rock Shaft Knee Plate Set Screw for 2767
356C	21061	Knee Lifter Rock Shaft Lifting Bracket Hook Set Screw for 6337
356C	21061	Knee Lifter Rock Shaft Lifting Bracket Set Screw for 6337
390E	21052	Needle Bar Connecting Link Adjusting Screw for 4898
401 F	21051	Needle Plate Screw for 13118

No.	Plate	Name
404J	21049	Guide Bar Lifting Bracket Screw for 56868
418E	21048	Thread Retaining Screw Stud for 5989
435AL	21045	Feed Cam Set Screw for 24630
446AL		Thread Take-up Cam Set Screw for 5793
448AL	21054	Machine Pulley Set Screw for 13120
448AL	21048	Tension Screw Stud Set Screw for 13106
448AL	21060	Knee Lifter Lifting Lever Hook Set Screw for 16641
453AL	21050	Feed Forked Connection Set Screw for 13074
453AL	21055	Oscillating Shaft Crank Set Screw for 6000
566C	21045	Crank Connecting Rod Hinge Screw
598C	21053	Lifting Presser Bar Lifter Screw
620AL	21050	Feed Lever Hinge Pin Set Screw for 13068
641E	21053	Lifting Presser Bar Bracket Clamping Screw for 3133
651 F	21052	Needle Clamp Thread Guide Screw for 13113
666F	21050	Feed Regulator Thumb Screw Lock Screw for 13075
683D	21053	Lifting Presser Bar Lifter Stop Screw
690E	21045	Guide Bar Driving Crank Wedge Screw for 5750
741F	21047	Cap Guide Arm Hinge Screw for 120870
742F	21051	Needle Plate Body Screw
773F	21056	Shuttle Tension Regulating Screw for 13259.
810D	21049	Feed Bar Hinge Cap Screw for 13078
810E	21049	Lifting Presser Bar Lifting Bell Crank Hinge Cap Screw for 13078
817C	21048	Tension Screw Stud for 8183
1014W	21050	Feed Regulator Thumb Screw for 13075
1054C	21055	Oscillating Shaft Crank Roller Screw Stud for 1885
1064X	21060	Knee Lifter Lifting Lever Hinge Screw for 16645
1088C	21052	Thread Take-up Lever Hinge Screw for 8159
1111E	21044	Oil Cup Screw Stud for 6436
1161E	21057	Shuttle Race Thread Guard Screw for 13086.
1263J	21047	Cap Guide Regulating Thumb Screw for 120870
1443W	21046	Cap Band Sweat Guide Adjusting Block Screw for 120871
1509E	21061	Knee Lifter Rock Shaft Knee Arm Hub Lock Nut for 16646
1513J	21045	Crank Connecting Rod Hinge Screw Nut
1513J	21045	Oscillating Rock Shaft Hinge Pin Nut for 65131
1513J	21055	Oscillating Shaft Crank Roller Screw Stud Nut for 6000
1560C	21048	Tension Regulating Thumb Nut for 8183
1562J	21048	Thread Retaining Regulating Thumb Nut for 5989
1632C	21053	Pressure Regulating Thumb Screw Lock Nut

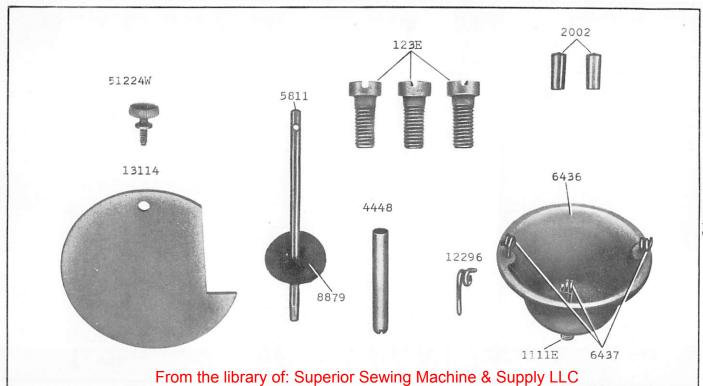
No.	Plate	Name
1655J	21047	Cap Guide Throw-out Lever Hinge Screw Nut for 120870
1819	21052	Thread Take-up Lever Roller and Stud for 5758
1823	21053	Lifting Presser Bar Bracket Roller and Stud for 3133
1862	21052	Guide Bar Driving Crank Roller for 4854
1885	21055	Oscillating Shaft Crank Roller with 190E, 1054C and 5968 for 6000
2002	21044	Arm Dowel Pin
2022	21055	Shuttle Driver and Feed Lifting Eccentric Pin
2049	21050	Feed Regulator Pin for 13092
2049		Oscillating Shaft Crank Pin
2058	21053	Lifting Presser Bar
2070	21053	Lifting Presser Bar Spring Washer
2103	21048	Tension Spring for 5797
2105	21048	Tension Thread Guard for 13105
2107	21048	Face Plate Thread Guard for 13106
2127	21048	Thread Take-up Spring Regulator Plate for 13106
2361	21049	Feed Bar Hinge Bracket for 56752
2362	21049	Feed Bar Hinge Bracket Rivet for 56752
2455	21048	Thread Retaining Disc for 5989
2763	21061	Knee Lifter Rock Shaft for 6339
2766	21061	Knee Lifter Rock Shaft Knee Arm Hub with 356C for 16647
2767	21061	Knee Lifter Rock Shaft Knee Plate with 356C for 16647
2770	21061	Knee Lifter Rock Shaft Stop Dog with 140219C for 6339
3005	21045	Arm Shaft Bushing (back)
3012	21045	Thread Take-up Cam Pin
3093	21050	Feed Forked Connection Pin
3094	21045	Guide Bar Driving Crank Wedge for 5750
3126	21049	Guide Bar for 56752
3131	21052	Guide Bar Driving Crank Roller Cap for 4854
3133	21053	Lifting Presser Bar Bracket with 641E and 1823
4347	21058	Wrench for 1513, 1517 and 1518 (accessories)
4448	21044	Arm Oil Tube for intermediate bearing for 13068
4449	21045	Arm Shaft Bushing (front) for 13068
4723	21049	Guide Bar Lifting Bracket for 56868
4725	21053	Lifting Presser Bar Lifting Bracket for 16645
4726	21053	Lifting Presser Bar Lifting Bracket Guide Pin for 16645
4822	21058	Wrench for 1528, 1547 and 1549 (accessories)
4854	21052	Guide Bar Driving Crank with 1862 and 3131
4891	21050	Feed Shaft Bracket (front) for 13068

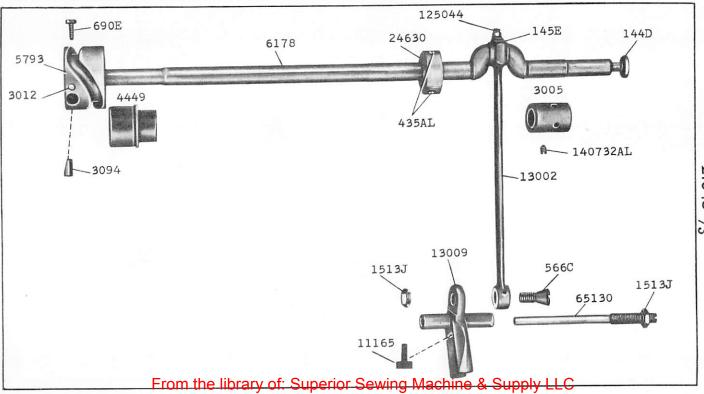
	No.	Plate	Name
	4892	21050	Feed Shaft Bracket (back) for 13068
	4896	21060	Knee Lifter Lifting Lever Hook for 16645
	4897	21049	Lifting Presser Bar Lifting Bell Crank for 13078
	4898	21052	Needle Bar Connecting Link with 390E for 56764
	4904	21050	Feed Lever
	4905		Feed Regulator 56904 with 4907 and two 237AL for 13075
	4907	21050	Feed Regulator Thumb Screw Stop Bracket for 4905
	4908	21050	Feed Shaft for 13092
	4909	21053	Lifting Presser Bar Lifter
	4959	21050	Feed Regulator Thumb Screw Lock Stud (brass) for 13075
	5465	21052	Needle Bar
	5750		Guide Bar Driving Crank Wedge 3094 with 690E
	5758	21052	Thread Take-up Lever with 1819 for 8159
	5761	21059	Bobbin Winder Spindle for 13035
	5793	21045	Thread Take-up Cam with 446AL
	5795	21048	Tension Wheel for 5797
	5797	21048	Tension complete (wheel) for 13106 Nos.
			2103, 5795, 8183 and two each 5983 and 5984
	5811	21044	Arm Spool Pin and Thread Eyelet
	5960	21059	Bobbin Winder Friction Wheel (leather) for 13035
	5961	21059	Bobbin Winder Friction Wheel Washer for 13035
	5963	21059	Bobbin Winder Spindle Flange for 13035
	5968	21055	Oscillating Shaft Crank Roller Cap Screw Washer for 1885
	5983	21048	Tension Washer (felt) for 5797
	5984	21048	Tension Washer (steel) for 5797
	5989	21048	Thread Retainer complete, for 13106 Nos. 418E, 1562J, 10141 and two 2455
	5991	21048	Thread Take-up Spring for 13106
	5999	21055	Oscillating Shaft Crank for 6000
	6000	21055	Oscillating Shaft Crank complete, Nos. 453AL, 1513J, 1885 and 5999
	6053		Drip Pan
	6055	21058	Machine Bolt Nut Washer (accessories)
	6178	21045	Arm Shaft
*	6305		Feed Lever Bracket
	6306	21049	Feed Bar Connecting Link
	6307	21050	Feed Lever Hinge Pin
	6334	21061	Knee Lifter Rock Shaft Hanger with two wood screws 1 in. No. 10 for 6339
	6337	21061	Knee Lifter Rock Shaft Lifting Bracket with two 356C for 6339
	6338	21061	Knee Lifter Rock Shaft Lifting Bracket Hook for 6339
	6339	21061	Knee Lifter Rock Shaft complete, for 16645 Nos. 2763, 2770, 6337, 6338, 16647 and two 6334

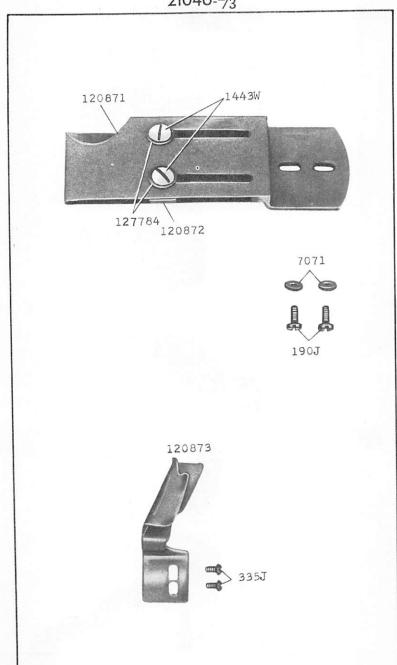
	No.	Plate	Name
	6343	21060	Knee Lifter Pitman for 16645
	6436	21044	Oil Cup with 1111E and three 6437
	6437	21044	Oil Cup Thread Eyelet for 6436
	6466	21053	Lifting Presser Bar Spring
	7071	21046	Cap Band Sweat Guide Screw Washer
	8159		Thread Take-up Lever 5758 with 1088C
	8183		Tension Screw Stud 817C with 1560C for 5797
	8879	21044	Arm Spool Pin Washer (cloth)
	8908	21058	Wrench for 1520 (accessories)
	10141	21048	Thread Retaining Spring for 5989
	11165	21045	Oscillating Rock Shaft Oil Pad for 13009
	12002	21056	Shuttle Cylinder Latch Pin for 13269
	12169	21059	Bobbin Winder Frame for 13035
	12170	21059	Bobbin Winder Spring for 13032
	12296	21044	Thread Eyelet (side of arm)
	13002	21045	Crank Connecting Rod with 125044 and two 145E
	13009	21045	Oscillating Rock Shaft with 11165 for 13062.
	13015	21057	Shuttle Race Cap Latch for 13088
	13023	21055	Shuttle Driver and Feed Lifting Eccentric
	13031	21059	Bobbin Winder Bracket for 13032
	13032	21059	Bobbin Winder complete, Nos. 32D, 180F, 12170, 13031 and 13035
	13035		Bobbin Winder Frame complete, for 13032, Nos. 333J, 5761, 5960, 5961, 5963 and 12169
	13062		Oscillating Rock Shaft 13009 with 65131
	13063	21055	Oscillating Shaft
*	13068		Arm with 159E, 180J, 4448, 4449, 4891, 4892, two 620AL and four 129E
*	13069		Cylinder, 3-1/4 in. Diam
	13073	21049	Feed Bar for 13078
	13074	21050	Feed Forked Connection with 453AL for 13092
	13075		Feed Regulator complete, for 13092 Nos. 666F, 1014W, 4905, 4959 and 13076
	13076	21050	Feed Regulator Slide Block for 13075
	13078		Guide Bar complete, Nos. 810D, 810E, 4897, 13073 and 56868
	13085	21057	Shuttle Race for 13086
	13086		Shuttle Race 13085 with 1161E, 13089 and 13090
	13087	21057	Shuttle Race Cap for 13088
	13088	21057	Shuttle Race Cap complete, Nos. 13015, 13087 and two 240J
	13089	21057	Shuttle Race Thread Guard for 13086
	13090	21057	Shuttle Race Thread Guard Steady Pin for 13086
	13092		Feed Shaft 4908 with 2049, 13074 and 13075
	13104	21048	Face Plate for 13105
	13105		Face Plate 13104 with 2105 for 13106
	13106	21048	Face Plate complete, Nos. 448AL, 2107, 2127, 5797, 5989, 5991, 13105 and two 233J.
	13107	21051	Feed Point

	No.	Plate	Name
	13108	21051	Lifting Presser Foot
	13113	21052	Needle Clamp complete, Nos. 651F, 13115, 24102 and 51323F
	13114	21044	Arm Side Cover
	13115	21052	Needle Clamp Body for 13113
	13116	21051	Needle Plate for 13118
	13117	21051	Needle Plate Body for 13118
	13118	21051	Needle Plate complete, Nos. 401F, 13116 and 13117
	13120	21054	Machine Pulley, "V" belt groove (outside diam. of belt groove 7.2 in.) with two 448AL
	13258	21056	Shuttle Cylinder for 13259
	13259		Shuttle Cylinder 13258 with 773F and 13264 for 13270
	13264	21056	Shuttle Tension Spring for 13259
13315	13266	21056	Shuttle Cylinder Hinge Pin for 13270
	13267	21056	Shuttle Cylinder Latch for 13269
	13268	21056	Shuttle Frame for 13269
	13269		Shuttle Frame 13268 with 12002, 13267 and 122419 for 13270
	13270	21056	Shuttle (cylinder) 2-1/2 in. diam., complete, Nos. 13259, 13266, 13269 and 14535, 23365
	14535	21056	Shuttle Bobbin for 13270
	15472	21052	Needle Bar Connecting Stud with 155C for 56764
	16641	21060	Knee Lifter Lifting Lever with 448AL for 16645
	16645		Knee Lifter complete, Nos. 1064X, 4725, 4726, 4896, 6339, 6343, 16641 and 16659
	16646	21061	Knee Lifter Rock Shaft Knee Arm with 1509E for 16647
	16647		Knee Lifter Rock Shaft Knee Arm complete, for 6339 Nos. 2766, 2767 and 16646
	16659	21060	Knee Lifter Lifting Lever Spring for 16645.
	24102	21052	Needle Clamp Thread Guide for 13113
	24630	21045	Feed Cam with two 435AL
	26026	21058	Screw Driver (machine) (accessories)
	26485	21058	Screw Driver (shuttle tension) (accessories)
	36006	21047	Cap Guide Hinge Screw Friction Washer for 120870
	36006	21047	Cap Guide Throw-out Lever Hinge Screw Friction Washer for 120870
	51072E	21058	Machine Bolt with 51581E (accessories)
	51224W	21044	Arm Side Cover Thumb Screw
	51323F	21052	Needle Clamp Screw for 13113
	51581E	21058	Machine Bolt Nut for 51072E (accessories).
	56752		Guide Bar 3126 with 2361 and two 2362 for 56868
	56764		Needle Bar Connecting Link 4898 with 15472
	56868		Guide Bar 56752 with 4723 and three 404J for 13078
	56904	21050	Feed Regulator for 4905
	65130	21045	Oscillating Rock Shaft Hinge Pin for 65131.
	65131		Oscillating Rock Shaft Hinge Pin 65130 with 1513J for 13062

No.	Plate	Name
120342	21058	Oiler (copper plated) with 120343 (accessories)
120343	21058	Oil Spout, 3-1/2 in. long for 120342 (accessories)
120864	21047	Cap Guide for 120870
120865	21047	Cap Guide Arm for 120870
120866	21047	Cap Guide Body for 120870
120867	21047	Cap Guide Bracket for 120870
120868	21047	Cap Guide Throw-out Lever for 120870
120869	21047	Cap Guide Throw-out Lever Connecting Link for 120870
120870	21047	Cap Guide (throw-out, adjustable) complete, Nos. 61F, 741F, 1263J, 1655J, 120864, 120865, 120866, 120867, 120868, 120869 and two each 99J, 228J and 36006
120871	21046	Cap Band Sweat Guide (adjustable) with 120872 and two each 1443W and 127784
120872	21046	Cap Band Sweat Guide Adjusting Block for 120871
120873	21046	Visor Guide
122419	21056	Shuttle Cylinder Latch Spring for 13269
125044	21045	Crank Connecting Rod Oil Pad (felt) for 13002
127784	21046	Cap Band Sweat Guide Adjusting Block Screw Washer for 120871
140219C	21061	Knee Lifter Rock Shaft Stop Dog Set Screw for 2770
140732AL	21045	Arm Shaft Bushing (back) Set Screw



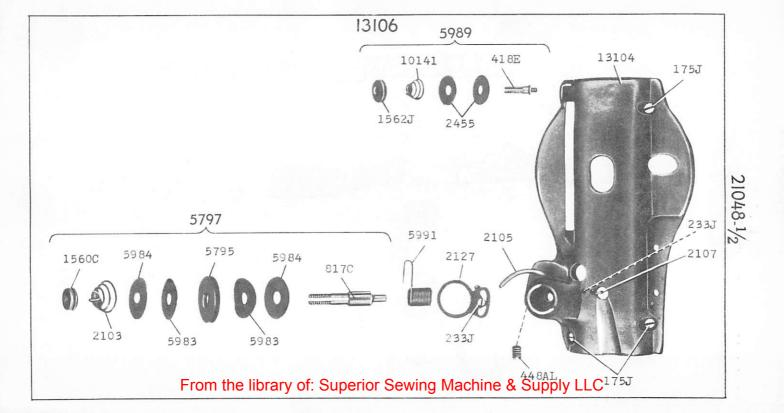


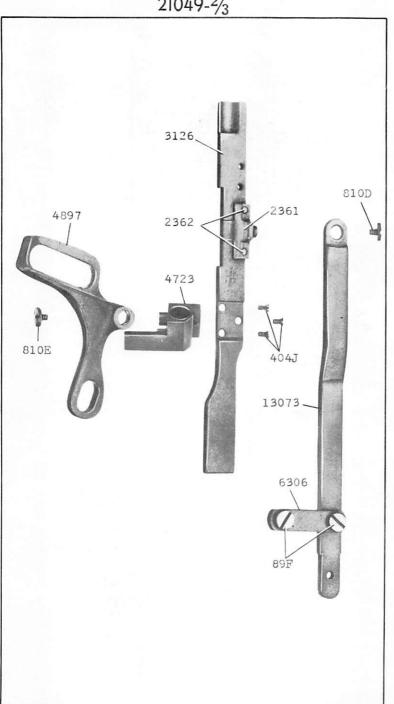


From the library of: Superior Sewing Machine & Supply LLC

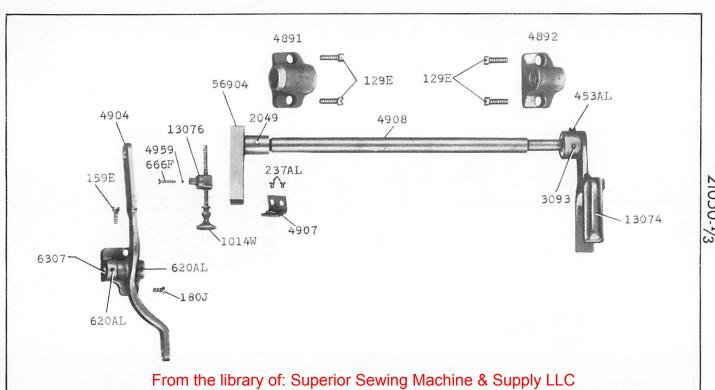
21047-2/3 120870 1263J 1655J 36006 120866 120865 36006 228J 120869 120864 99J 120868 61F -

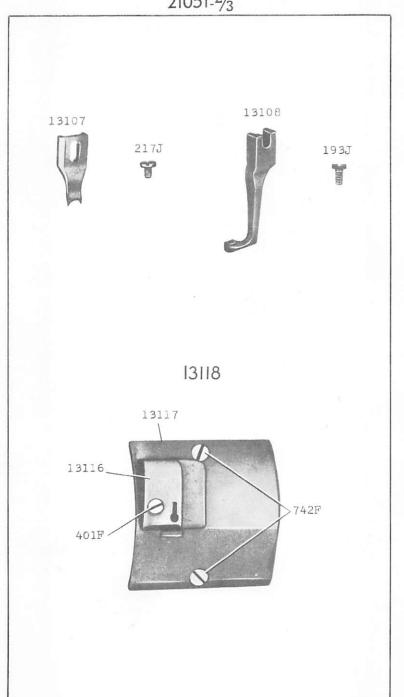
From the library of: Superior Sewing Machine & Supply LLC



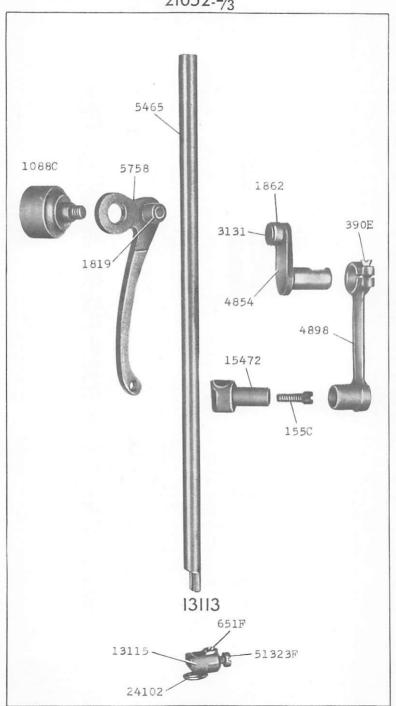


From the library of: Superior Sewing Machine & Supply LLC

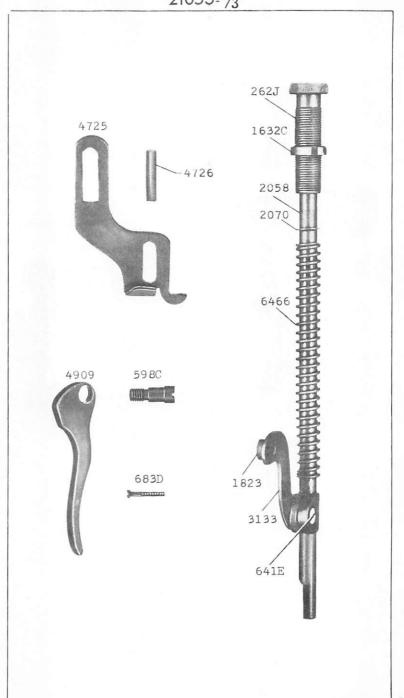




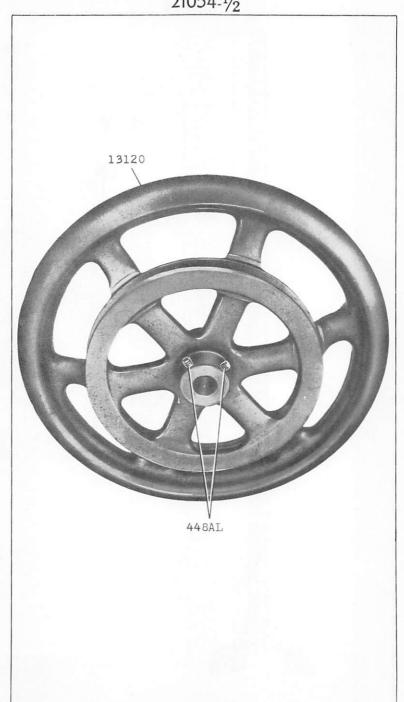
From the library of: Superior Sewing Machine & Supply LLC



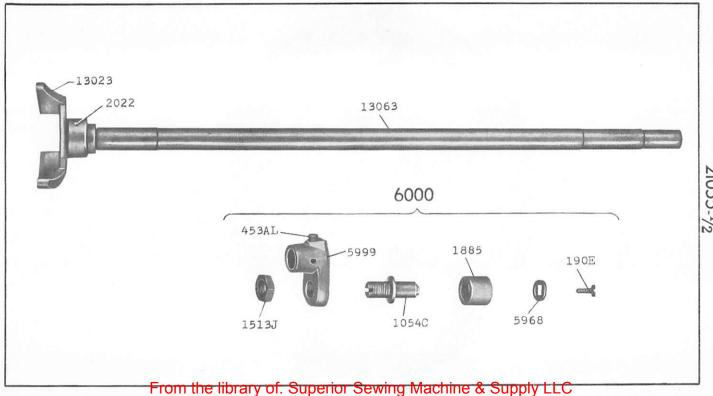
From the library of: Superior Sewing Machine & Supply LLC

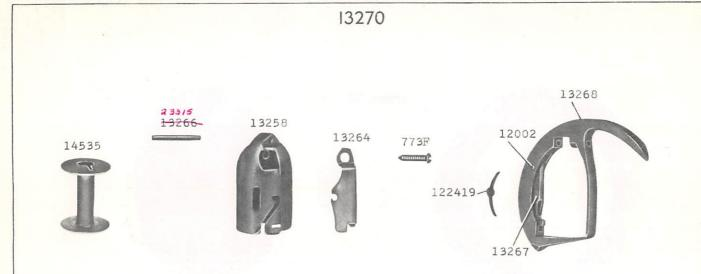


From the library of: Superior Sewing Machine & Supply LLC




From the library of: Superior Sewing Machine & Supply LLC







From the library of: Superior Sewing Machine & Supply LLC



From the library of: Superior Sewing Machine & Supply LLC



From the library of: Superior Sewing Machine & Supply LLC



From the library of: Superior Sewing Machine & Supply LLC

